

CALIFORNIA WINE: New & Pending

David Glancy, MS, CWE, San Francisco Wine School Society of Wine Educators August 2019

Constituted 2013 San Francisco Wine School All rights reserve

Learning Objectives:



- Difference between an AO and an AVA
- · Counties that require conjunctive labeling
- Grapes that have significantly increased in acreage
- Recent change in excise tax
- AVAs approved 2011-2018, their location, & their most important grapes
- 9 AVAs currently pending
- 3 regionally specific label/bottle programs that regulate grapes & more

Copyright © 2013 San Francisco Wine School. All rights reserved



Let's Taste!

Welcome Bubbles


Wine 1

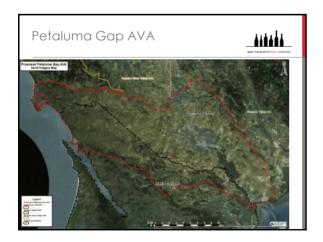




Copyright © 2013 Sen Francisco Wine School. All rights reserved







How many new California AVAs 2011-2017? 26 Antelope Valley of the CA High Dessert – Los Angeles – 2011 Pine Mountain-Cloverdale Peak – Sonoma/Mendocino – 2011 Coombsville – Napa – 2012 For Ross-Seaview – Sonoma – 2012 Inwood Valley – Shasta - 2012 Moon Mountain – Sonoma – 2013 Big Valley – Lake – 2013 Big Valley – Lake – 2013 Elsey Bench – Lake – 2013 Bellard Canyon – Santa Barbara – 2013 Pasa Robles divided into 11 districts – San Luis Obispo – 2014 Eagle Peak – Mendocino – 2014 Malibu Coast – Kern/Ventura – 2014 Manton Valley - Shasta & Fehama - 2014

Martinit Valley-Villada
 Squaw Valley-Villada
 Squaw Valley-Villada
 Fountaingrove – Sonoma – 2015
 Fountaingrove – Sonoma – 2016
 Leo Olivos District – Santa Barbara – 2016
 Petaluma Gap – Sonoma/Marin – 2017

1. Italy
2. France
3. USA*
4. Spain
5. Australia
6. Argentina
7. China

California alone would rank 4th if it were a country.

Wine production in all 50 US states.

Source: Wine Institute – Trade Data and Analysis



California Wine Production



- CA 81% of USA production
- 4,700 wineries plus 5,900 growers in CA
- Wine production in 49 of 58 CA counties

Top Wine Producing States (by gallons)

- 1. California
- 2. Washington
- 3. New York
- 4. Oregon



California Wine Production



Year	USA	California	CA/USA
2017	888,582,343	716,309,505	81%
2015	768,088,776	638,173,762	83%
2013	836,106,493	728,939,759	87%
2011	683,623,267	605,619,613	89%
2005	715,942,737	648,183,911	91%
2000	616,399,000	564,735,000	92%

- Washington & Oregon added roughly 37,000 acres of vines in 10 years
- Acreage & production increasing in many other states
 CA increased production by 152 million gallons out of US increase of
 272 million gallons (CA was 56% of total increase)

Source: Wine Institute from TTB data Apr 18, 2019

AOs versus AVAs





Appellation of Origin

Geographic origin of the grapes & can be any of the following:

- Country
- State
- County
- AVA, AOP/PDO

American Viticultural Area

Geographic origin of the grapes that is specific to wines with a name & boundaries that have been approved by the US Treasury Dept.'s Tax & Trade Bureau (TTB)

American Viticultural Areas



240 AVAs in USA

139 of them are in California

AVAs in 43 of 58 counties in California

Refers only to geographic location

Copyright © 2013 San Francisco Wine School. All rights reserved

Confusing AVAs



Mendocino AVA vs Mendocino County Monterey AVA vs Monterey County El Dorado AVA vs El Dorado County San Benito AVA vs San Benito County

- All of the above were submitted to & approved by the TTB.
- In each case, the AVA covers roughly half of the county
- & has to meet 85% accuracy of origin instead of 75%.

Consumers have No Idea there is any difference.

Copyright@ 2013 San Francisco Wine School. All rights reserved

Conjunctive Labeling




Napa Valley AVA 1986 Lodi AVA 2006 Paso Robles AVA 2014 Sonoma County 2016 Monterey County 2019





Copyright © 2013 San Francisco Wine School. All rights reserved



Change in USA Wine Excise Tax



January 1, 2018

The 50 cents per gallon additional tax on production for

- wines over 14% alcohol changed to
- wines over 16% alcohol

Wine #2



Brander, Sauvignon Blanc, Los Olivos District 2018

- 100% Sauvignon Blanc
 50% estate grown fruit, 40% Mesa Verde Vineyard, & the rest from surrounding vineyards
- in the Los Olivos District

 95% stainless steel, 5% neutral oak

 13.5% alc.

 \$18 retail



Los Olivos District AVA





- Includes townships of Los Olivos,
- Ballard, Santa Ynez & Solvang
 1,121 of 22,821 acres planted
- 47 vineyards
- 400 1,000' elevation
- Warmer than Ballard Canyon
- Cooler, foggier than Happy Canyon 3,050 degree days
- moderate breezes
- 10 12 inches of rain
- Sauvignon Blanc, Cabernet Franc AVA approved 1/21/16



Los Olivos District AVA





Positas-Ballard-Santa Ynez soil association

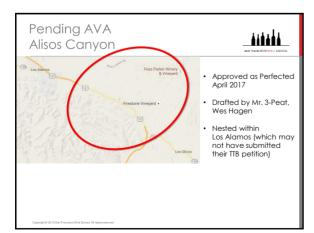
Positas series well-drained fine sandy loams with clay subsoil

Ballard series well-drained fine sandy loams & gravelly fine sandy loams with alluvium from acid shale & sandstone

Unusually uniform soils throughout the AVA

Santa Ynez series moderately well-drained gravelly

fine $sandy\ loams\ with\ gravelly\ clay$ sub-soils



Wine #3



Dolin, Chardonnay, Malibu Coast 2015

- 78 cases
 \$39 retail



Malibu Coast AVA



- AVA granted July, 2014
 - Championed by Dolin Malibu Estate Vineyards
- 46 miles east-west, 8 miles north-south
 - Spans Los Angeles, Kern and Ventura Counties
 - Elevations sea level to 3,111 feet
- 198 acres under vine
 - · Long growing season
 - Mold and mildew an issue for reds
- 52 growers and winemakers
- 1st documented vineyard planted in 1824
- Primary varieties
 - Cabernet Sauvignon (54 acres), Syrah (15 acres), Merlot (13 acres), Chardonnay (6 acres)

Malibu Coast AVA





Pending December 2015 proposal to expand AVA

More Los Angeles County AVAs



Leona Valley AVA

- AVA granted 200820 of 8,600 total acres under vine
- 2 wineries:
- Leona Valley & Donato Los Angeles County

Sierra Pelona Valley AVA

- AVA granted 2010
 90 of 2,100 total acres under vine
 2 wineries: Agua Dulce & Reyes
- Los Angeles County

Antelope Valley of the California High Desert AVA

- AVA granted 2011 128 of 425,600 total acres under vine
- · 2 wineries:
- Cameo Ranch & Antelope Valley Los Angeles County & Kern County

Important Grapes



White

- Chardonnay Sauvignon Blanc/ Fumé Blanc
- Pinot Grigio/Pinot Gris
- Chenin Blanc
- Riesling
- Viognier

Red

- Cabernet Sauvignon
- Pinot Noir
- Zinfandel Merlot
- Syrah/Shiraz
- Petite Sirah

Red grape acreage is far higher than white overall but Chardonnay is by far the most widely planted grape.

100 acres Chardonnay & Cabernet combined 175,000 acres combined





Growth & Change



1982

55% white grapes



2011 62% red grapes

106% growth in total acreage


Source: USDA National Agriculture Statistics Service

Increasing Diversity **** 2001-2011 Albariño Grenache Blanc Gruner Veltliner Zero > over 600 acres Verdelho Pinot Gris 369% increase in acreage Pinot Noir 70% increase in acreage Aglianico Tannat Zero > over 600 acres Teroldego Touriga Nacional Source: USDA National Agriculture Statistics Service

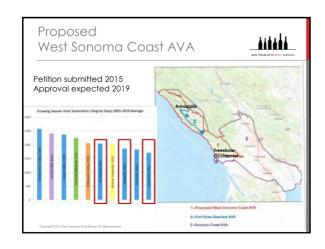
More Grapes New to California Since 1997 Cataratto: 0 – 99 acres Picpoul: 0 - 53 acres Vermentino: 0 – 103 acres Counoise: 0 – 60 acres Counoise: 0 – 69 acres Graciano: 0 - 60 acres Lagrein: 0 – 58 acres Montepulciano: 0 – 96 acres Souzao: 0 – 92 acres Trejadura & Godello Muscardin, Bourbelonc, Clairette Blanche, Terret Noir, Vaccarese, Picardan Newly planted Trejadura & Godello at Metate Hill in Calaveras

Source: USDA National Agriculture Statistics Service

California Grape Acreage Changes 2018 Acres % Change Grape Chardonnay 103,491 93,148 < 10.0% > French Colombard 42.135 18.246 < 56.7% > Pinot Gris 1,614 16,928 + 948.8% Sauvignon Blanc 13.595 15.215 + 11.9% Chenin Blanc 19,443 4,641 < 76.1% > Cabernet Sauvignon 69,666 93,241 + 33.8% Pinot Noir 46.832 + 141.7% 19.373 Zinfandel 50,200 41,894 < 16.5% > Merlot 49.986 38.587 < 22.8% > Syrah 12,699 15,904 + 25.2% TOTAL 480,679 479,314 < 0.3% > Source: USDA National Agriculture Statistics Service









• Franciscan Most widely planted grapes:

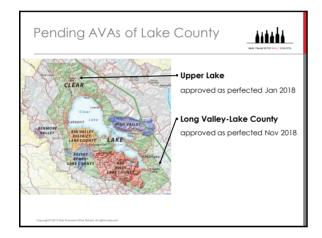
Sonoma Volcanics

Formation Bedrock

- Bordeaux varieties
- Zinfandel
- Syrah



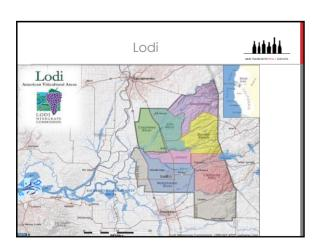
Hit hard by 2017 fires

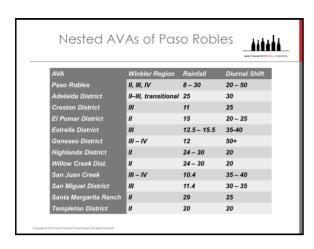


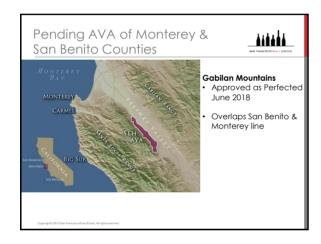















Wine #6 **** Various Producers, "Coro Mendocino", 2015 40-70% 7infandel 30-60%, but none more than Zinfandel (Syrah, Petite Sirah, Carignane, Sangiovese, Grenache, Dolcetto, Charbono, Barbera, Primitivo) 0-10% other vinifera grapes \$38 retail

Coro Mendocino





- First vintage Coro Mendocino 2001
 Graziano skipped 2008-2012
- Made solely with Mendocino County fruit
- Made at bonded Mendocino County wineries bylaws amended 2009 to allow out of county producers
- Submission timetables, blind tasting panel for pass/fail, packaged in uniform bottle & packaging with individual branding subjugated to Coro Mendocino

 40-70% Zinfandel, then the balance from:

 • Syrah, Petite Sirah, Carignane, Sangiovese,
 Grenache, Dolcetto, Charbono, Barbera, Primitivo

- Up to 10% of any combination of other vinifera grapes
 No variety can exceed Zinfandel's share of the blend
- Maximum of 5% out of vintage
- Chemistry, cooperage & aging requirements

Wine #7



Stolpman, Syrah, Ballard Canyon 2017

- 100% Syrah
- 50/50 whole cluster/destemmed Fermented in concrete
- Foot trod
- Native yeast
- 100% free run juice (zero press wine) 9 months in neutral oak
- 14.1% alc.
- 4,400 cases
- \$30 retail



Ballard Canyon AVA





- Approved October 1, 2013
 - 7,800+ acres, 566 planted 400-1,280' elevation
- Between Sta. Rita Hills & Happy Canyon

 Canyon between Los Olivos & Solvang

 - Mostly shielded from wind by hills Some fog in the lowlands
 - Warmer than Sta. Rita Hills, cooler than Happy Canyon—2,900 degree days More diurnal variation than Sta. Rita Hills
- 10-12" annual rainfall
- Very sandy soils over limestone and chalk
- Great for Rhone varieties and Sauv. Blanc
 - Some sites ripen red Bordeaux varieties

Ballard Canyon AVA



- Ballard Canyon is the smallest AVA in Santa Barbara County

 - 18 vineyards
 Only 8 make their own wine
 - Only one tasting room in the AVA (Rusack)
- 300 of the 500 planted acres are Syrah
- The growing alliance created a special bottle mold just for Syrah.
 - Same concept as the bottles of Chateauneuf du Pape
 - It was originally a crest but changed to simple raised letters & only allowed for estate produced Syrah



More Pending AVAs



Tehachapi

- Submitted 7/11/18
- · Kern County

Palos Verdes Peninsula

- · Submitted 8/1/18
- · Los Angeles County

- Paulsell Valley
 Submitted 10/23/18
 - · Stanislaus County



PROGRAMS, WORKSHOPS & SERVICES



GLOBAL & REGIONAL WINE CREDENTIAL PROGRAMS
CUSTOMIZED CORPORATE TRAINING
CORPORATE & SOCIAL EVENTS
TRADE & CONSUMER SEMINARS & TASTINGS
WEEKLY CLASSES, IN-CLASS & OFFSITE
INTENSIVE PROGRAMS & ONLINE
EDUCATIONAL GUIDANCE

THANK YOU!

Learn more at sfwineschool.com

Copyright © 2013 San Francisco Wine School. All rights reserve

INTERNSHIPS & SCHOLARSHIPS